Wolf Complex Walktrouth



Here is a guide with missions and events of the game, to evade people getting stuck.

Build 0.0.6.3



This is the actual build when i started the guide, so im going to put all missions from the beginning of the game.

- -Mission 1, talk to maggie: After the tutorial, Just go to maggies room and next event will trigger.
- -Mission 2, Go to work one time: This event triggers the first saturday, just use the door menu and go to work, to follow

the history, after this you can go part time work every weekend.

-Mission 3, Go to class, in classroom: This mission trigger at 9 Day, automatic displays a message telling you new history event is ready to complete.

Just go and take the class in the classroom, the class is divided in gym class and classroom class, gym class are the thuesdays and Thursday, the classroom class are in the other days.

-Mission 4, Lunch with maggie: Go lunch with maggie in the cafeteria, the event will trigger.

-Mission 5, Go talk with milo in the club: After talking with maggie in the cafeteria, the event triggers automaticly, you meet milo and after that this mission will trigger.

Milo appears in club time only, the evenings.

Go talk to him and next event will trigger.

Secondary events

-Sex dream 1: Go to sleep with 110 or more lust, it only triggers if you sleep in night (Day change), event will trigger and open sex dream 2.

-Sex dream 2: Same as 1.


-Horror movie 1: After buy the DVD'S pack, Needs 50 of thurst to trigger.

Go to diningroom and ask maggie to see a movie, only triggers in the night.

When the event is active maggie will automaticly put in the diningroom at night.

Thats all for this build.

Build 0.0.7



-Mission 7, Give panties to milo: Go to talk to milo in club time.

-Mission 8, break zen's face: Go to reargarden, event only triggers in evening.

If you have more than 30 of strength, you will deal more damage to zen, if not probably you lose, but not is impossible to win.

Win or lose don't have weight in history, so don't worry about losing.

Secondary events

-Sex dream 3: Same as 1 and 2.

-Deep conversation: After completing mission 8, only triggers in the night.

Go and talk to maggie in her room or diningroom, you will see the button to make deep conversation.

There are 3 different conversation that will be expanded in future updates.

That's all for now, keep tuned for new updates!

Build 0.0.8



This version doesn't include history events.

Secondary events

Masturbation1: Go to Maggie's room in midnight, there is a chance to trigger the event.

Play games1: Play games with Margaret in the evening to trigger the event.

BUILD 0.0.9.3



- -Mision 9, Raise Maggie's trust (200): Just interact with her to raises her trust, recommend invite her to a date and play videogames to raises trust faster, also doing secondary events raises more trust.
- -Mision 10, Confess your deeds (in night): Go to maggies room and confess your acts, she will automaticly appears in her room when this mission is active.

- -Mision 11, Wait for Maggie to talk to you: Just wait to maggie to knock on your door, (After sleeping in the night.)
- -Mision 12, Don't break your promise: Don't break your promise.

-Mision 13, Go to the bathroom: Go to the bathroom and use the toilet.

Secondary events.

-Play games together 2: After mission 11 you can activate this event, needs Maggie's lust >= 200.

Just invite her to play games in the evening.

Sex scenes, and kinky stuff.

-Handjob: After mission 11, you can repeat this scene, this scene have 2 versions, nude and dressed, only can be activated in night, and you just need to ask to her for do it.

For unlocking nude version you need to raise maggie's lust above of 200, you can cum in her face with the same stat.

-Touching scene: Unlocks after seeing the secondary event Play games 2, you can repeat this scene asking her to show her boobs, asking her to undress, and then asking her to leave you touch.

- **-Erotic theme and interactions:** After mision 11, with maggie's lust above of 100, you can see the erotic converse.
- -Show me...: After mision 11, with maggie's lust above of 150, you can tell her to show her boobs, with lust in above 200 you can ask her to undress and if you have completed secondary event Play games 2, You can ask her to touch.

BUILD 0.1.2



- -Mision 14, Go to work: Just go to work in the weekend.
- -Mision 15, You'll figure out what to do tomorrow: Pass the day .
- -Mision 16, Confess: Go to maggies room and confess.

Secondary events and sex scenes

-Misionary: After completing main missions, you can repeat the scene calling Maggie to your room, or asking for it in her room

BUILD 0.2.3

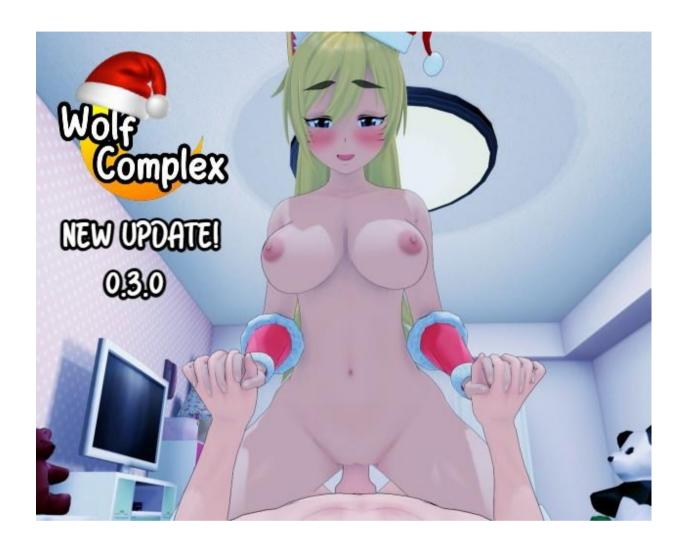


Secondary events

-Bathroom blowjob: After Completing mission 16, just go to the bathroom when Maggie is taking a shower, and enter with her.

This events triggers when she catch you spying or when you take a shower alone after seeing the event at least one time.

BUILD 0.3.1



Secondary events

-Christmas event: To unlock this event, go to amadon.com and buy the Christmas preparatives, after that, go to your inventory and use it, this will triggers the event.

This event can be repeated with using it again in inventory.

BUILD 0.4.0




Secondary events

- -Pool event: With brotherhood relationship, go to the pool when maggie is in there, and ask her to teach you to swim, then come again the next day, and tell her to teach you again, the event will trigger.
- -Pregnancy ending: You have a 50% chance of pregnant maggie when having sex without condom or pill, you need her lust in 400 or above for she let you insert without condom, if the pregnancy is correct, after 7 days the pregnancy ending will trigger.

-Storage sex: Go to the gym when maggie is in there, if you have sex friend relationship, her lust in 400 or above, and your own lust in 80 or above, a new button will appear to go to the gym storage, call her, and tell she to have sex, a button with Doggy (special) Will appear.

BUILD 0.5.1



Sex scenes and events

Cowgirl scene: With maggie's lust >300, just ask her for having sex and select cowgirl. You need sex friend relationship.

Sleep together event: With Maggie's love >300, there is a chance to maggie ask you for sleep with you in the midnight, you need to have <70 of energy.

Maggie's sex petition: If maggie's is in horny mood, she can ask to you for sex when you are in your room.

If her Lust is >400, she will ask for it naked, and can also ask for it in the midnight, after this you will get a little conversation in the morning.

Horny mood can be optained with the aphrodisiac cake, give it to her as a present.

Aphrodisiac cake can be buyed in sextime.com, in internet menu.

BUILD 0.6.1



Story Events

- -Mission 17, Go to class, (In classroom): Just take the classes in the classroom.
- -Mission 18, Go to class, (In the gym): Just take the classes in the gym.
- -Mission 19, Go to the pool, (In evening): Just go to the pool in the evening, maggie automaticly appears in there.
- -Mission 20, Buy training clothes.: Go to amadon.com, in internet menu, and buy training clothes, they cost 2000.
- -Mission 21, Give the clothes to maggie (As gift): Talk with maggie and give her a gift, select training clothes.
- -Mission 22, Train maggie (In the weekend): The weekend, talk to maggie, a button that say trainin will appears.

- -Mission 23, Raises maggie's tecnique: Just do the training, every training will give you +1 of tecnique (2 if you win).
- -Mission 24, Win ezio in training: Just Win ezio in the fight on training, the more tecnique you have, more damage you will deal to him.

Also, to deal damage to him, you need wait to maggie's enter in angry mode, then, you can damage him by attacking, an he will attack you.

-Mission 25, Lunch with maggie: Just go lunch with her in school.

Sex scenes

- -After training sex: This scene unlocks when you have 400 or more maggie's lust, you can repeat it by winning ezio in the training.
- -Tight job: This scene unlocks with 300 or more maggie's love.

Is part of touching scene, just raises maggie exitement to 60, and then she will stop you, a menu with 3 options will appears.

Select the option "Assault!".